

# ENGINE EMISSIONS INFORMATION

Our  $CO_2$  and consumption values are provisional and are currently under review. Revised values will be published if necessary.

#### **INSIDE SEAT**

In 1953, with the very first SEAT, the dreams of one country started to move forward. Today, more than 60 years later, our technology has evolved with a very focused aim: to make beautiful things happen every day in the world...





Engineers get inspiration from all they see and experience. SEAT is inspired by Barcelona, where design goes through the essence of beauty.
And we combine our design, with the top technology and quality standards of the Volkswagen Group.

















Our history is built by the stories of millions of people.

And we will always be driven by our customers, because all that we want to do is to provide technology to be enjoyed by you.

## TECHNOLOGY TO ENJOY

# Contents

| FAMILY FOCUSED                         |   |
|--|---|
| EXTERIOR DESIGN                        |   |
| NTERIOR DESIGN                         |   |
| TECHNOLOGY TO ENJOY                    | 1 |
| MAKING LIFE EASIER                     | 1 |
| EFFICIENCY AND PERFORMANCE             | 1 |
| 10 REASONS                             | 1 |
| TRIMS                                  | 1 |
| UPHOLSTERY                             | 2 |
| COLOURS                                | 2 |
| WHEELS                                 | 3 |
| STANDARD EQUIPMENT                     | 3 |
| OPTIONAL EQUIPMENT                     | 3 |
| FECHNICAL DATA                         | 3 |
| SEAT SERVICE                           | 4 |
| SOLUTIONS PERSONAL CONTRACT PLAN (PCP) | 4 |
| STAY CONNECTED WITH SEAT               | 4 |



#### **FAMILY FOCUSED**

# Power to the family.

#### THE PERFECT FIT FOR YOUR FAMILY.

Designed to help you enjoy the very best of family life, the SEAT Alhambra offers all the space and versatility you need along with a stylish, distinctive design. There is also lots of clever technology and entertainment to keep everyone happy. So whether you're taking the whole family on a weekend trip to the countryside or just doing the school run, the SEAT Alhambra is perfect for any adventure.



#### **EXTERIOR DESIGN**

# For families on the move.

## THE SEAT ALHAMBRA IS A CAR THAT'S BEEN DESIGNED TO OFFER EVERYTHING YOU

could NEED. Its exterior conveys character in every line whilst offering the reassuring safety and comfort everyone looks for in a family car. The high roofline hints at the large interior space and with its arrow shaped bonnet and distinctive front grille, this is a car that doesn't trade sporting appeal for practicality. LED tail lamps add some style and technology to the rear whilst more importantly, improving your safety on the road.





#### **INTERIOR DESIGN**

# Travel in first-class.

## WHEN IT COMES TO YOUR FAMILY CAR YOU SHOULDN'T HAVE TO COMPROMISE ON

ANYTHING. That's why the interior of the SEAT Alhambra combines comfort, quality and convenience, as well as a design that pays attention to every detail. New, luxurious upholstery options and an expansive cabin that is light-filled and airy make every journey a pleasure, even when all seven passenger seats are taken. Speaking of seats, the SEAT Alhambra's ergonomic seats are designed for maximum comfort, with the option of adding a Massage Seat at the front. The first-class interior of the SEAT Alhambra isn't just big, it's a pleasure to be in.

#### **TECHNOLOGY TO ENJOY**

# Always in touch.

#### BEING AWAY FROM YOUR OFFICE, DOESN'T MEAN BEING OUT OF TOUCH. The SEAT Alhambra now offers Full Link

Technology, which lets your use MirrorLink™, Apple CarPlay™ or Android Auto™ to pair your smartphone with your SEAT Media System. That means you can access everything on your smartphone, right from your the car's screen and utilise features such as dictating texts and emails, search online, or stream your music.





## **MAKING LIFE EASIER**

# Room for everything.

## WHEN YOU HAVE A FAMILY, EVERY DAY

**IS FULL OF LITTLE SURPRISES.**But with 2297 litres of space inside, there will always be room for anything that might pop up out of the blue. Space however, isn't just about size but also organisation and we know some family adventures can be messy business, that's why the SEAT Alhambra comes with storage compartments for a whole variety of different things. After all, a well-used family space doesn't have to be a cluttered one. All seven seats inside the SEAT Alhambra can be folded flat in 32 different potential layout configurations. This means that this family car is versatile enough to cater to all your needs, no matter how varied they might be.

# EFFICIENCY & PERFORMANCE

# Optimum performance.

#### WHO SAID ALL FAMILY CARS ARE BORING?

We've boosted the already impressive range of engines that drive the SEAT Alhambra, incorporating new driving dynamics and technology to provide a more engaging drive. With a selection of manual and automatic 6-speed transmission, DSG, Ecomotive and a range of 150-184 PS engines to choose from, driving fun is assured behind the wheel of the SEAT Alhambra.

Fuel consumption and CO<sub>2</sub> fi gures are obtained under standardised EU test conditions (Directive 93/116/EEC). This allows a direct comparison between different manufacturer models but may not represent the actual fuel consumption achieved in 'real world' driving conditions. More information is available on the SEAT website at www.seat.co.uk and at www.dft.gov.uk/vca.



#### **10 REASONS**

# Go for it in 10, 9...

#### YOU PROBABLY DON'T NEED ANY MORE REASONS TO LOVE THE SEAT ALHAMBRA.

But here are ten of them anyway.

It fits with your family

Latest Generation of Engines

the dynamism or driving pleasure.\*

Families come in all shapes and sizes. That's why the SEAT Alhambra is versatile enough to adapt to all your needs.



Exceptional Design

The LED tail lamps are just one design feature that will leave everyone envious. But it's not only about appearances: LEDs keep you more visible to other cars and therefore safer on the road.





The new suite of Alhambra engines are as environmentally friendly as they are

economical. The new Alhambra allows you to carry the whole family without losing

Comfort and quality



You and your family will feel at home inside the SEAT Alhambra. Furnished with new upholsteries that exude quality and are built to last, the SEAT Alhambra makes every journey a comfortable experience.

Make sure everyone is safe

your blind spot.

The car that adapts to your driving mood
With the SEAT Drive Profile you can adjust your SEAT Alhambra's settings
to three different functions: Normal, Comfort or Sport. Just another example
of how the SEAT Alhambra adapts to the needs of your lifestyle.



At the touch of a button

Your kids will think it's magic. You'll think it's incredibly convenient.
The SEAT Alhambra's Automatic Sliding Doors open at the touch
of a button. Because life can be magical and convenient at the same time.



Massive space, more options

Imagine how much you can fit into 2297 litres of interior space? But space isn't just about size, it's about knowing how to get the most out of it. With Easy Fold you can individually fold down any of the seven seats to accommodate cargo and passengers as well.





helps you to spot oncoming vehicles in your door mirror, even when they're in



Connected driving There are a lot of reasons that the SEAT Alhambra was awarded a 5-star safety rating. One of them is Blind Spot Detection, an innovative safety technology that

With Full Link Technology , everything is mirrored on the screen of your SEAT Alhambra's dashboard making driving a more connected experience.

Family Friendly

We know the SEAT Alhambra will not only serve as a great vehicle, but will also become a member of your family.

Fuel consumption and CO<sub>2</sub> fi gures are obtained under standardised EU test conditions (Directive 93/116/EEC). This allows a direct comparison between different manufacturer models but may not represent the actual fuel consumption achieved in 'real world' driving conditions. More information is available on the SEAT website at www.seat.co.uk and at www.dft.gov.uk/vca.

## **SEAT ALHAMBRA**

# Grow Along The Way.

Luckily the SEAT Alhambra is available in a range of different versions and trims; allowing you to choose the perfect Alhambra for you and your family.



#### **GOOD LOOKING AND FULL OF EXTRAS.**

#### **DESIGNED FOR TODAY'S FAMILIES.**



Model Shown: Alhambra S in optional Night Blue metallic paint.



You'll find a SEAT Media System with a colour touch screen integrated into the dashboard of your SEAT Alhambra. Use it to control your CD/Radio with AUX-in.



The interior of the SEAT Alhambra has been upgraded for even more comfort and convenience. Now featuring new upholstery options and even more storage spaces.



With Start/Stop technology your engine stops whenever you take a pause on the road, which considerably cuts back on wasteful fuel consumption and harmful emissions.

#### THE NEW MEMBER OF YOUR FAMILY.

The SEAT Alhambra comes with many different finishes and with all the available optional extras, you can really make it the perfect fit for your family.

- 16" "Design" alloy wheels
- Self-sealing tyres ■ Body-coloured door mirrors with integrated LED indicators
- Body-coloured bumpers
- Chrome front grille frame ■ Electrically adjustable and heated door mirrors
- Sliding rear side doors
- LED Taillights with LED rear plate light
- Media System Plus / 6.5" Colour touchscreen / MP3 compatible CD player

with combined USB/AUX-in port / FM/AM radio / Bluetooth® audio streaming

/ 8 Speakers / Voice recognition

- Steering wheel mounted audio and phone controls
- Lockable, illuminated and refrigerated glove box
- Front and rear courtesy light with delay and front and rear reading lights ■ Sunglasses storage compartment
- in roof console ■ Front armrest (height-and reach-
- Four lashing hooks in boot
- Comfort front seats
- Front seats with height and lumbar adjustment
- Electro-mechanical power steering (speed sensitive)
- Two 12 volt power supply in centre console and boot
- Height and reach adjustable steering wheel

- Electric front and rear windows (one touch with anti-squeeze)
- Three-zone climate control (driver/front passenger/rear)
- Front and rear parking sensors with Optical Parking System display
- Electric handbrake
- Steering wheel-mounted gearshift paddles (DSG-auto only)
- Trip computer
- High-resolution multi-function display
- Comfort suspension
- Driver and front passenger airbags with front passenger airbag deactivation
- Front side airbags
- Curtain airbags (front, second and third row)
- Driver's knee airbag
- Seatbelt reminder for all seats (visual and acoustic)
- iSOFiX points with Top Tether anchorage points in second row seats ■ Remote control central locking
- with deadlocks ■ Electronic Stability Control (ESC)
- with Emergency Brake Assist (EBA)
- adjustable) with storage compartment Tyre pressure monitoring
  - Hill hold control
  - Alarm (perimeter and interior monitoring) with back-up horn and tow-away protection
  - Electronic engine immobiliser
  - Locking wheel bolts ■ Tiredness recognition system
  - Multi-Collision Braking System

**ELEGANT AND CAPABLE.** 

- IN ADDITION TO THE S TRIM ■ 17" "Kiroa" alloy wheels
- Dark tinted rear windows
- Chrome finished roof rails

blends supreme style with serious capability.

- Chrome side window trims ■ Electrically folding door mirrors
- with puddle lighting ■ Front fog lights with
- cornering function Covered storage compartments in second row floor
- Storage compartment on dashboard with cover
- Storage box under driver and front passenger seat Driver and passenger sunvisors
- with covered illuminated mirrors ■ Integrated sun blinds in rear side doors
- Folding table on front seat backrests with integrated cupholders
- Leather steering wheel and gear knob
- Chrome interior dashboard detailing ■ Height-adjustable driver's seat with
- electric lumbar and backrest adjustment
- Auto-headlights
- Coming home/leaving home headlight function
- High Beam Assist
- Rain-sensing wipers
- Passenger door mirror with "kerb" function when reversing
- Auto-dimming rear view mirror
- Cruise control
- 12 volt power supply in armrest storage box

■ 230V AC Euro socket in second row centre console (max load 150W)

If your family is one that always looks for a little extra comfort and elegance,

the Style trim will provide exactly what you're looking for. Stylish, secure and packed with technology to enjoy, the SEAT Alhambra SE is an MPV that



Alhambra SE with optional Electric Panoramic Sunroof, Bi-Xenon headlights in optional Reflex Silver metallic paint.



SEAT Media System Plus gives you a sound system with USB, AUX-in, SD card slot, Bluetooth®, Audio streaming and 8 speakers, all controlled from a 6.5" colour touch screen. of your SEAT Alhambra.



Computer-controlled Climatronic adjusts air distribution, temperature and flow to provide the perfect climate conditions in every area



Power with control. A Direct Shift Gearbox (DSG) with paddles on the steering wheel offers smooth transmission and dynamic transitions across 7 speeds.

## CONNECT

**GREAT DESIGN MEETS FULL CONNECTIVITY.** 



Model Shown: Alhambra CONNECT in optional Nevada White metallic paint.



Big, beautiful and blue. The SEAT Alhambra CONNECT gains 17" Dynamic Machined Blue alloy wheels as part of the optional Blue Pack.



Alhambra CONNECT are also enhanced by the a stylish Black and Titan Blue interior with optional Blue Pack, coming in an exclusive Blue tone.



Design driven. The exterior mirrors of the SEAT Inside, the SEAT Alhambra CONNECT features blue stitching and an exclusive CONNECT logo.

#### **KEEP IN TOUCH ON THE ROAD.**

With MirrorLink™ to pair your smartphone to your SEAT Media System Plus, the SEAT Alhambra CONNECT brings a new level of connectivity to the family car. Add plenty of stylish design touches inside and out and the SEAT Alhambra CONNECT brings new levels of technology and style to the Alhambra line.

#### IN ADDITION TO THE SE TRIM

- 17" "Dynamic" Atom Grey alloy wheels with 225/50 R17 98H self-sealing tyres
- Atom Grey coloured door mirrors with integrated LED indicators
- Door sill plate with "CONNECT" logo ■ Full Link
- "CONNECT" branded key fob x2
- Titan Blue cloth upholstery with simil leather bolsters and "CONNECT" logo
- "CONNECT" Blue door & dashboard decorative inserts
- Samsung Galaxy A3 mobile telephone

#### FOR FAMILIES WHO WANT MORE.

Added safety, design and comfort features that come with the SE Lux trim give the SEAT Alhambra an unmatched superior finish. With advanced technology and connectivity as standard, the SEAT Alhambra SE Lux guarantees driving fun for the whole family.

#### IN ADDITION TO THE SETRIM

- 17" "Dynamic" alloy wheels
- Power sliding rear side doors
- Power operated tailgate
- Electric panoramic sunroof
- / Panoramic glass roof with electrically opening front pan (slide/tilt)
- / Electrically operated sunshade
- Navigation System with Rear View Camera (Includes Media System Plus)
- / 3D Map display
- / Satellite navigation with dynamic route guidance
- / High resolution colour driver's display
- / SD card slot
- / Digital Audio Broadcasting (DAB) digital radio
- Black leather upholstery (some parts may contain simil leather)
- "Sports-style" comfort front seats
- Heated front seats
- 12-way electrically-adjustable front
- "Metal Eye II" door & dashboard decorative inserts
- Headlight washer system
- Sports suspension
- Electronic limited slip differential (XDS) (184PS only)





Alhambra SE Lux with optional Bi-Xenon headlights in optional Romance Red metallic paint.



front lights are brighter at both low and high beam, giving you extra safety on every bend take the strain off your spine, relaxing your in the road.



after a long drive? The Massage Seat helps to muscles with a gentle massaging action.



MORE FEATURES, MORE SAFETY, MORE FUN.

With Bi-Xenon headlamps, your all-important What could be more relaxing than a back rub The over-sized front grille gives to the SEAT Alhambra a bolder and more distinctive outline and the genuinely dynamic character that sets it apart from other family MPVs.

#### TRIM

# FR-Line

MEET THE NEW DYNAMIC MEMBER OF THE FAMILY.



Alhambra FR-Line with optional Bi-Xenon headlights in optional Romance Red metallic paint.



Grey alloy wheels. These stylish wheels are the SEAT Alhambra FR-LINE.



FR-LINE stands proud on new 18" Akira Atom Exterior mirrors in Atom Grey match the stylish Inside is full of striking design details and alloy wheels colour of the SEAT Alhambra a powerful expression of the dynamic feel of FR-LINE, the most dynamic member of SEAT's award-winning family MPV.



an exclusive FR-LINE logo that expresses the unmistakable identity of this dynamic performer.

#### **EMBRACE YOUR SPORTY SIDE.**

The FR-LINE brings a dynamic dose of driving fun to the SEAT Alhambra, with stylish details inside and out. From the 18" Akira Atom Grey wheels to the gear knob in leather with red stitching, the FR-LINE is a family car with a lot of attitude.

#### IN ADDITION TO THE SE TRIM

- 18" "Akira" Atom Grey alloy wheels Electronic limited slip differential with 225/45 R18 95H self-sealing tyres (XDS) on 184 PS engines only
- Body side FR Line decals ■ Atom Grey coloured door mirrors with integrated LED indicators
- Power operated tailgate and rear sliding doors
- Door sill plate with "FR Line" logo
- Electric panoramic sunroof : Includes panoramic glass roof with electrically opening front pane (slide/tilt) and electrically operated sunshade
- Navigation System with Rear View Camera (Includes Media System Plus):
- / 3D map display
- / Digital Audio Broadcasting (DAB) Digital radio
- / Satellite navigation with dynamic route guidance / High resolution colour driver's
- display / SD card slot
- Floor mats with red piping ■ FR Line branded key fob x2
- "Sports-style" comfort front seats
- Heated front seats
- Black Alcantara upholstery with simil leather bolsters and FR Line logo
- Flat bottomed perforated leather steering wheel with red stitching and FR logo and leather gear knob with red stitching
- Headlight washer system
- Heated front washer nozzles
- Rear view camera
- Sports suspension



#### **UPHOLSTERY**

# Child-proof and comfortable.

Upholstery in a family car needs to be durable but that doesn't mean it can't be comfortable as well. That's why we've selected a range of high quality leather and cloth upholstery that can also handle the thrills and spills that come with children.

S /S/
SE /SE/
CONNECT /C/
SE Lux /SE Lux/
FR-Line /FR/
Standard Optional



SADA XC 5



RODAS BLACK DM 53



LEATHER BLACK SPORT SEATS | J + WL1 SE SELUX



ALCANTARA/BLACK SPORT SEATS JJ + PLT 55




ALCANTARA/BLACK SPORT SEATS FR LINE FL+PFR



LEATHER COGNAC/BLACK SPORT SEATS XY+WL1 SELux



TITAN BLUE CONNECT 44+PTN/PTB



#### **COLOURS**







DEEP BLACK METALLIC All Models

MOONSTONE SILVER METALLIC All Models NIGHT BLUE\* METALLIC All Models

BLACK OAK BROWN\* METALLIC All Models



ROMANCE RED\* METALLIC All Models

Standard \*Not available with CONNECT

Model Shown: Alhambra SE Lux with optional Bi-Xenon headlights, in optional Romance Red metallic paint

#### WHEELS

# Ride in style.

Add a personal touch of sport and style with varied choice of different wheel rims. You can choose between a wide range of shapes and sizes to help make the SEAT Alhambra fit perfectly with your family.

S /S/
SE /SE/
CONNECT /CO/
SE Lux /SE Lux/
FR-Line /FR/
Standard 
Optional

16 INCH

17 INCH

18 INCH



DESIGN 5



KIROA 53



DYNAMIC 48/2 SELUX

17 INCH



DYNAMIC 48/2 ATOM GREY @



DYNAMIC 48/3 MACHINED BLUE ©



AKIRA SE SE Lux



AKIRA ATOM GREY



#### **STANDARD EQUIPMENT**

# Alhambra

#### WHEELS AND TYRES

|  | 5 | SE | CONNECT | SE Lux | FR Line |
|--|---|----|---------|--------|---------|
| 16" "Design" alloy wheels with 215/60 R16 95H self-sealing tyres   | - | -  | -       | -      | -       |
| 17" "Kiroa" alloy wheels with 225/50 R17 98H self-sealing tyres  | - |    | -       | -      | -       |
| 17" "Dynamic" Atom Grey alloy wheels with 225/50 R17 98H self-sealing tyres  | - | -  | -       | -      | -       |
| 17" "Dynamic" alloy wheels with 225/50 R17 98H self-sealing tyres  | - | -  | -       |        | -       |
| 18" "Akira" Atom Grey alloy wheels with 225/45 R18 95H self-sealing tyres  | - | -  | -       | -      |         |
| EXTERIOR EQUIPMENT   |   |    |         |        |         |
| Urano Grey paint   |   |    | -       |        |         |
| Twin halogen headlights with electrical adjustment   | - |    | -       |        | -       |
| LED Taillights with LED rear plate light   |   |    | -       |        |         |
| Front fog lamps with cornering function  | Δ |    | -       |        |         |
| Chrome front grille frame  |   |    | -       |        |         |
| Electrically adjustable and heated door mirrors  | - |    | -       |        | -       |
| Electrically folding door mirrors with exterior puddle lighting  | - |    | -       |        |         |
| Body side FR Line decals   | - | -  | -       | -      | -       |
| Body-coloured bumpers  | - |    | -       |        |         |
| Body-coloured door handles   |   |    | •       |        |         |
| Body-coloured door mirrors with integrated LED indicators  |   |    | -       |        | -       |
| Atom Grey coloured door mirrors with integrated LED indicators   | - | -  | -       | -      | -       |
| Chrome side window trims   | - |    | -       |        |         |
| Dark tinted rear windows   |   |    | -       |        |         |
| Sliding rear side doors  |   |    | -       | -      | -       |
| Power operated tailgate and rear sliding doors   |   |    | -       |        | -       |
| Chrome finished roof rails   | - |    | -       |        |         |
| Door sill plate with "CONNECT" logo  | - | -  |         | -      | -       |
| Door sill plate with "FR Line" logo  | - | -  | -       | -      | -       |
| Electric panoramic sunroof: Includes panoramic glass roof with electrically opening front pane (slide/tilt) and electrically operated sunshade | - |    | -       | •      |         |

#### INFOTAINMENT

| Samsung Galaxy A3 mobile telephone   |   | _ |   |
|--|---|---|---|
| Full Link  |   |   |   |
| Media System Plus:  / 6.5" Colour touchscreen  / MP3 compatible CD player with combined USB/AUX-in port  / FM/AM radio  / Bluetooth® audio streaming  / 8 Speakers  / Voice recognition  | • |   | • |
| Navigation System with Rear View Camera (Includes Media System Plus):  / 3D map display  / Digital Audio Broadcasting (DAB) digital radio  / Satellite navigation with dynamic route guidance  / High resolution colour driver's display  / SD card slot |   |   |   |
| Integrated voice control   |   |   |   |
| Steeringwheel mounted audio and phone controls   |   |   |   |

S SE CONNECT SELux FR Line

#### INTERIOR EQUIPMENT

|  | 5 | SE | CONNECT | SE Lux | FR Line |
|--|---|----|---------|--------|---------|
| Floor mats (all seats)   |   |    |         |        | -       |
| Floor mats with red piping   | - | -  | -       | -      | -       |
| FR Line branded key fob x2   | - | -  | -       | -      |         |
| CONNECT branded key fob x2   | - | -  | -       | -      | -       |
| Lockable, illuminated and refrigerated glove box                     |   |    | -       |        |         |
| Covered storage compartments in 2 <sup>nd</sup> row floor            | - |    |         |        |         |
| Storage compartment on dashboard without cover                       |   | -  | -       | -      | _       |
| Storage compartment on dashboard with cover                          | Δ |    |         |        |         |
| Storage box under driver and front passenger seat                    | - |    | -       | -      | _       |
| Driver and passenger sunvisors with covered mirrors                  |   | -  | -       | -      | -       |
| Driver and passenger sunvisors with covered illuminated mirrors      | - |    | -       |        |         |
| Front courtesy light with delay and front map-reading lights         |   |    |         |        |         |
| Sunglasses storage compartment in roof console                       |   |    | -       |        |         |
| Front armrest (height and reach adjustable) with storage compartment |   |    |         |        |         |
| Two cupholders in left rear storage panel                            | - |    | -       |        |         |
| Two cupholders in front centre console                               |   |    | -       |        |         |
| Front door storage pockets (1.5l bottle and map holder)              | - |    | -       |        |         |
| Rear door storage pockets (1.0l bottle)                              | • |    | •       |        |         |
| Integrated sunblinds in rear side doors                              | - |    | -       |        |         |
| Folding table on front seat backrests with integrated cupholders     | Δ | -  |         |        |         |
| Four lashing hooks in boot   | - | -  |         |        |         |
| luggage compartment cover (removable)                                |   | -  |         |        |         |
|  |   |    |         |        |         |

■ Standard □ Optional △ Part of a pack - Not available

#### SEATS AND TRIM

|   | S          | SE | CONNECT | SE Lux | FR Line |
|---|------------|----|---------|--------|---------|
| Seven full size individual seats (two front row/three second row/two third row)   | -          | -  | -       | -      | -       |
| Comfort front seats   | -          |    |         | -      | -       |
| "Sports-style" comfort front seats  | -          | Δ  | -       |        |         |
| Front seatback storage pockets  | -          | -  |         |        |         |
| Driver's seat with height and lumbar adjustment   | -          | -  | _       | -      | -       |
| Height-adjustable driver's seat with electric lumbar and backrest adjustment  | _          |    | -       | -      |         |
| Front passenger's seat with manual height and lumbar adjustment   | -          | -  | -       | -      | -       |
| 12-way electrically-adjustable front seats  | -          | Δ  | -       |        | -       |
| Heated front seats  | Δ          | Δ  | -       |        |         |
| Front passenger seat foldable into table  | -          | -  |         | -      | -       |
| Easy-Fold rear seat system (folding flat into floor) - second and third row   | -          | -  | -       |        |         |
| Forward and backward adjustable seats - 2nd row   | -          |    |         |        |         |
| Second row adjustable backrest inclination  | -          |    | -       |        |         |
| Second row outer seats with easy entry slide and pivot seats  | -          |    | -       |        |         |
| Grey "Sada" Cloth upholstery  | -          | -  | _       | -      | -       |
| Black "Rodas" Cloth upholstery  | _          |    | -       | -      | -       |
| Titan Blue cloth upholstery with simil leather bolsters, blue stitching and "CONNECT" logo                              | -          | -  | -       | -      | -       |
| Black leather upholstery (some parts may contain simil leather)   | -          |    | _       |        | -       |
| Black alcantara upholstery with simil leather bolsters, red stitching and FR Line logo                                  | -          | -  | -       | -      | •       |
| "Volcano Grey" door & dashboard decorative inserts  |            | -  | -       | -      | -       |
| "Black" door & dashboard decorative inserts   | -          | -  | -       | -      |         |
| "CONNECT" Blue door & dashboard decorative inserts  | -          | -  |         | -      | -       |
| "Metal Eye II" door & dashboard decorative inserts  | -          | -  | -       |        | -       |
| Chrome interior dashboard detailing   | Δ          |    |         |        |         |
| Leather steering wheel and gear knob  | DSG models |    | -       |        |         |
| Flat bottomed perforated leather steering wheel with red stitching and FR logo and leather gear knob with red stitching | -          | -  | -       | _      | •       |

#### FUNCTIONAL AND MECHANICAL

| uto-headlights   | - |   |   |   |   |
|--|---|---|---|---|---|
| oming home/leaving home headlight function                                   | - |   |   |   |   |
| igh Beam Assist  | - |   |   | - |   |
| eadlight washer system   | Δ | Δ | - |   |   |
| eated front washer nozzles   | - | Δ | - |   |   |
| ain-sensing wipers   | - |   |   |   |   |
| hree-zone climate control (driver/front passenger/rear)                      |   |   |   | • |   |
| assenger door mirror with "kerb" function when reversing                     | - |   |   |   |   |
| uto-dimming rear view mirror   | - |   |   |   |   |
| eight and reach adjustable steering wheel                                    |   | • |   |   |   |
| lectro-mechanical power steering (speed sensitive)                           |   |   |   |   |   |
| teering wheel-mounted gearshift paddles (DSG only)                           |   |   |   |   |   |
| ruise control  | С |   |   | - |   |
| lectric front and rear windows (one touch with anti-squeeze)                 |   |   |   |   |   |
| ront and rear parking sensors  |   |   |   |   |   |
| ear view camera  | Δ | Δ | Δ |   |   |
| lectric handbrake  |   |   |   | • |   |
| wo 12 volt power supply in centre console and boot                           |   | - | - | - | - |
| hree 12 volt power supply in centre console (front/armrest storage box/boot) | - |   |   |   |   |

#### FUNCTIONAL AND MECHANICAL

| _ |   | S | SE | CONNECT | SE Lux | FR Line |
|---|---|---|----|---------|--------|---------|
|   | 230V AC Euro socket in row centre console (max load 150W) | - | -  | -       | -      |         |
|   | Start/stop system   |   |    | -       |        |         |
|   | Energy recovery system                                    |   |    | -       |        |         |
|   | Comfort suspension  |   |    | -       | -      | -       |
|   | Sports suspension   | - | -  | -       |        |         |

#### INSTRUMENT PANEL

| RPM counter                            |   |   |   |
|--|---|---|---|
| Low fuel warning light                 | - |   | - |
| Outside temperature gauge              |   |   |   |
| Trip computer                          |   | - | - |
| High-resolution multi-function display |   |   | - |

| Driver and front passenger airbags  |   | - | - | -          | -        |
|---|---|---|---|------------|----------|
| Tiredness recognition system  |   |   |   |            | -        |
| Front passenger airbag deactivation   |   |   | - | -          | -        |
| Front side airbags  |   |   |   |            |          |
| Curtain airbags (front, second and third row)                                       |   |   |   |            | -        |
| Driver's knee airbag  | - |   | - |            |          |
| Multi-Collision Braking System  |   |   | - | -          | -        |
| Three-point seat belts  |   |   |   |            |          |
| Seat belt reminder for all seats (visual & acoustic)                                |   |   | - |            | -        |
| Height adjustable front seatbelts with pretensioners and load limiter               |   |   | - |            |          |
| iSOFiX points with Top Tether anchorage points in second row seats                  |   |   | - |            |          |
| Electronic Stability Control (ESC) with Emergency Brake Assist (EBA)                |   |   |   |            |          |
| Hill Hold control   |   |   | - |            | -        |
| Tyre pressure monitoring system   |   |   |   |            |          |
| Electronic limited slip differential (XDS)  | - | - | - | 184PS Only | 184PS On |
| Electric child lock for rear side doors, operated from driver seat                  |   |   | - |            |          |
| Remote control central locking with deadlocks                                       |   |   | - | -          | -        |
| Electronic engine immobiliser   |   |   |   |            |          |
| Alarm (perimeter and interior monitoring) with back-up horn and tow-away protection |   |   | - |            | -        |
| Locking wheel bolts   |   |   |   |            |          |

### **OPTIONAL EQUIPMENT**

# Alhambra

|   | S | SE | CONNECT | SE Lux | FR Line |
|---|---|----|---------|--------|---------|
| 18" "Akira" alloy wheels with 225/45 R18 95H self-sealing tyres                                     | - |    |         |        | -       |
| 17" Dynamic "CONNECT" Blue machined alloy wheels with 225/50 R17 98H                                | _ | _  | _       | _      | _       |
| self-sealing tyres <sup>5</sup>   |   |    |         |        |         |
| XTERIOR EQUIPMENT   |   |    |         |        |         |
| Pure white paint  |   |    |         |        |         |
| Metallic paint  |   |    |         |        |         |
| Black roof rails  |   | -  | -       | -      | -       |
| Dark tinted rear windows  |   | •  | -       | •      | -       |
| "CONNECT" Blue Pack5: 17" Dynamic "CONNECT" Blue machined alloy wheels                              |   |    |         |        |         |
| with 225/50 R17 98H self-sealing tyres, "CONNECT" Blue door mirrors with integrated                 | - | -  |         | -      | -       |
| LED indicators <sup>5</sup>   |   |    |         |        |         |
| NFOTAINMENT   |   |    |         |        |         |
| Navigation System with Rear View Camera:  |   |    |         |        |         |
| / 6.5" Colour touchscreen   |   |    |         |        |         |
| / Digital Audio Broadcasting (DAB) digital radio  |   | _  | _       | _      | _       |
| / MP3 compatible CD player with combined USB/AUX-in port  |   |    |         |        |         |
| / FM/AM radio   |   |    |         |        |         |
| / Bluetooth® audio streaming  |   |    |         |        |         |
| / 8 Speakers  |   |    |         |        |         |
| / Voice recognition   |   |    |         |        |         |
| / 3D map display  | _ | 0  |         |        |         |
| / Satellite navigation with dynamic route guidance  |   |    | - L     |        | _       |
| / High resolution colour driver's display   |   |    |         |        |         |
| / SD card slot  |   |    |         |        |         |
| Full Link: Includes compatibility with Apple CarPlay and Android Auto                               | - |    |         | -      |         |
| NTERIOR EQUIPMENT   |   |    |         |        |         |
| Storage Pack4: Includes storage compartment on dashboard with cover, storage box                    |   |    |         |        |         |
| under driver seat, sunglasses storage compartment, folding table on front seat                      |   | -  | -       | -      | -       |
| backrests with integrated cupholders4   |   |    |         |        |         |
| Lifestyle pack: Includes front fog lights with cornering function and chrome interior               |   | _  | _       | _      | _       |
| dashboard detailing (Not compatible with Navigation System)   |   |    |         |        |         |
| Cargo Pack: Includes multi-position net partition, boot management system                           |   | _  | _       | _      |         |
| and cargo net   | ū |    |         | ū      | J       |
| SEATS AND TRIM  |   |    |         |        |         |
| One integrated child seat (left) - suitable for Groups 2 and 3 use                                  |   |    |         |        |         |
| Two integrated child seats - suitable for Groups 2 and 3 use  |   |    |         |        |         |
| Driver's seat with massage and memory function  | - | -  | -       |        | -       |
| Alcantara upholstery with heated front sports seats   | - |    | -       | -      | _       |
| Leather Seat Pack <sup>1/2</sup> : Includes 12- way electrically adjustable front seats with memory | _ |    | _       |        | _       |
| (front passenger seat not foldable), Winter Pack and sports-style comfort front seats               |   |    |         |        |         |

34 35

FUNCTIONAL AND MECHANICAL

|   | S | SE | CONNECT | SE Lux | FR Line |
|---|---|----|---------|--------|---------|
| Cruise control  |   | -  |         |        |         |
| Dynamic chassis control: Signals are sent to the dampers, constantly adjusting suspension to the road and driving conditions. Includes SEAT Drive Profile with three modes. (Normal, Comfort and Sport) | - |    | -       |        |         |
| Folding towbar with electric release  |   |    |         |        |         |
| Rear axle height regulation (not available with 18" alloy wheels)   |   |    | -       |        | -       |
| Winter Pack: Includes heated front seats, headlight washer system and heated front washer nozzles   |   |    | -       | -      | -       |
| Heated windscreen: (requires Winter or Leather Seat Pack) Not available with<br>petrol engines, programmable interior heating or multi-function camera  | - |    | -       |        |         |
| Bi-Xenon headlights: Includes Adaptive Front-lighting System (AFS) and headlight washer system  | - | 0  | -       | 0      |         |
| Roof Storage Box: Includes internal storage compartments integrated into roof (not available with Electric Panoramic Sunroof)   |   |    | -       | -      | -       |
| Electric panoramic sunroof : Includes panoramic glass roof with electrically<br>opening front pane (slide/tilt) and electrically operated sunshade  | - |    | -       | •      | •       |
| Multi-function camera with blind spot monitoring: Includes lane assist, auto<br>headlights, and road sign recognition. Not available with heated windscreen.<br>Requires navigation system              | - |    | -       | 0      |         |
| Power operated tailgate and sliding rear side doors   |   |    | -       |        |         |
| Park Assist: Self parking functionality   | - |    | -       |        |         |
| Keyless Enter and Go with deadlocks   | - |    | -       |        |         |
| SAFETY AND SECURITY   |   |    |         |        |         |
| Rear side airbags   |   |    | _       |        |         |

<sup>&</sup>lt;sup>1</sup> Excludes box under drivers seat

<sup>&</sup>lt;sup>2</sup> Some parts may contain simil leather

<sup>3</sup> Not available with 18" wheels

<sup>&</sup>lt;sup>4</sup> Excludes box under drivers seat for SE Lux

<sup>5</sup> Restrictions on certain colours

<sup>■</sup> Standard □ Optional △ Part of a pack - Not available

#### **TECHNICAL DATA**

## Alhambra

#### FNGINE

|  | 1.4 TSI 150PS        | 1.4 TSI 150PS DSG-auto | 2.0 TDI Ecomotive 150PS   | 2.0 TDI 150PS DSG-auto                    | 2.0 TDI 184PS                             | 2.0 TDI 184PS DSG-auto                   |
|--|----------------------|------------------------|---|---|---|--|
|  | S SE                 | S SE                   | S   SE   CONNECT   SE Lux   FR Line                               | S   SE   CONNECT   SE Lux   FR Line       | SE Lux   FR Line                          | SE Lux   FR Line                         |
| Type (cylinders / valves per cylinder)         | 4 / 4                | 4 / 4                  | 4 / 4   | 4 / 4                                     | 4 / 4                                     | 4 / 4                                    |
| isplacement (cc)                               | 1395                 | 1395                   | 1968  | 1968                                      | 1968                                      | 1968                                     |
| ore and stroke (mm)                            | 74.5 × 80            | 74.5 × 80              | 81.0 × 95.5   | 81.0 × 95.5                               | 81.0 × 95.5                               | 81.0 × 95.5                              |
| ompression ratio                               | 10                   | 10                     | 16  | 16  | 16.0                                      | 16.2                                     |
| aximum power (PS / KW / rpm)1                  | 150 / 110 / 5000     | 150 / 110 / 5000       | 150 / 110 / 3500  | 150 / 110 / 3500                          | 184 / 135 / 3500                          | 184 / 135 / 3500                         |
| aximum torque (Nm / lb.ft / rpm)               | 250 / 184 / 1500     | 250 / 184 / 2000       | 340 / 251 / 1750-3000   | 340 / 251 / 1750-3000                     | 380 / 280 / 1750-3000                     | 380 / 280 / 1750-3000                    |
| uel supply system                              | FSI Direct Injection | FSI Direct Injection   | Turbocharged direct injection common rail                         | Turbocharged direct injection common rail | Turbocharged direct injection common rail | Turbocharged direct injectio common rail |
| uel type                                       | Petrol               | Petrol                 | Diesel  | Diesel                                    | Diesel                                    | Diesel                                   |
| nission control                                | EU6                  | EU6                    | EU6 + DPF   | EU6 + DPF                                 | EU6 + DPF                                 | EU6 + DPF                                |
| art/Stop System                                |                      | 1                      | ~   | ×   | ~   | ~  |
| nergy Recovery System                          |                      |                        | ·   | •   | ·   | ~  |
| ero Pack                                       |                      |                        |   |   |   |  |
| RFORMANCE                                      |                      |                        |   |   |   |  |
| aximum speed² (mph)                            | 124                  | 123                    | 124   | 123                                       | 132                                       | 134                                      |
| cceleration 0-62 mph (s)                       | 9.9                  | 10                     | 10.2  | 10.4                                      | 9.4                                       | 8.9                                      |
| EL CONSUMPTION <sup>3</sup> rban mpg (l/100km) | 35.3 (8.0)           | 34.9 (8.1)             | 47.1 (6.0)   46.3 (6.1)   46.3 (6.1)  <br>46.3 (6.1)   46.3 (6.1) | 47.9 (5.9)                                | 42.2 (6.7)                                | 46.3 (6.1)                               |
| xtra-urban mpg (l/100km)                       | 50.4 (5.6)           | 47.9 (5.9)             | 62.8 (4.5)   61.4 (4.6)   61.4 (4.6)  <br>61.4 (4.6)   61.4 (4.6) | 60.1 (4.7)                                | 62.8 (4.5)                                | 58.9 (4.8)                               |
| ombined mpg (l/100km)                          | 43.5 (6.5)           | 42.2 (6.7)             | 56.5 (5.0)   55.4 (5.1)   55.4 (5.1)  <br>55.4 (5.1)   55.4 (5.1) | 54.3 (5.2)                                | 53.3 (5.3)                                | 53.3 (5.3)                               |
| D2 EMISSION<br>CO2 (q/km)                      | 150   151            | 156   157              | 130   132   132   132   132                                       | 136   137   137   137   137               | 139                                       | 139                                      |
| 22 (g/ Kill)                                   | 190   191            | 150   157              | 150   152   152   152   | 130   137   137   137                     | 137                                       | 137                                      |
| ANSMISSION                                     |                      |                        |   |   |   |  |
| earbox type                                    | 6 speed manual       | 6 speed automatic      | 6 speed manual  | 6 speed automatic                         | 6 speed manual                            | 6 speed automatic                        |
| itios I  | 3.769                | 3.462                  | 3.769   | 3.462                                     | 3.462                                     | 3.571                                    |
|  |                      | 2.050                  | 1.958   | 1.905                                     | 1.913                                     | 1.905                                    |
|  |                      | 1.300                  | 1.257   | 1.125                                     | 1.125                                     | 1.619                                    |
| <br>IV   |                      | 0.902                  | 0.870   | 0.756                                     | 0.756                                     | 1.156                                    |
| V  |                      | 0.914                  | 0.857   | 0.763                                     | 0.763                                     | 0.865                                    |
| V  |                      | 0.756                  | 0.717   | 0.622                                     | 0.622                                     | 0.725                                    |
| VII  |                      | 2.538                  | 2.769   | 2.538                                     | 2.538                                     | 1.261                                    |
|  | 4.235   3.273        | 4.800   3.600          | 3.944 3.087   | 4.375   3.333                             | 4.375   3.333                             | 4.267   3.048   3.368                    |
| K  | 4.200   0.270        | 4.000   3.000          | J.744   J.UO/   | 4.3/3   3.333                             | 4.0/0   0.000                             | 4.20/   3.040   3.308                    |

1 The maximum power output fi gures are quoted in PS (or Pferdestärke, which is the metric equivalent of horsepower). To convert from metric to imperial horsepower, divide the PS by 1.0139.

<sup>2</sup>Where law permi

<sup>3</sup>Official fuel consumption according to EU Directive 99/94. The consumption calculation according to 1999/100/EC is based on the actual unladen weight of the vehicle. Additional specifications can lead to a higher weight class and hence to consumption figures of this higher weight class.

The driving style, road traffic conditions, environmental influences and vehicle condition can in practice lead to consumption figures which may differ from those calculated within this standard.

36 37

#### CHASSIS

|  | 1.4 TSI 150PS                                    | 1.4 TSI 150PS DSG-auto                   | 2.0 TDI Ecomotive 150PS             | 2.0 TDI 150PS DSG-auto              | 2.0 TDI 184PS                     | 2.0 TDI 184PS DSG-auto            |
|--|--|--|-------------------------------------|-------------------------------------|-----------------------------------|-----------------------------------|
|  | S SE   | S SE                                     | S   SE   CONNECT   SE Lux   FR Line | S   SE   CONNECT   SE Lux   FR Line | SE Lux   FR Line                  | SE Lux   FR Line                  |
| Front suspension                           | Independent type McPherson strut                 | with coil springs and hydraulic dampe    | ers and anti-roll bar (25mm)        |                                     |                                   |                                   |
| Rear suspension                            | Independent 4 link suspension wit                | h coil springs, hydraulic dampers and    | anti-roll bat (20mm)                |                                     |                                   |                                   |
| Steering system                            | Electro-mechanical power steering                | Electro-mechanical power steering        | Electro-mechanical power steering   | Electro-mechanical power steering   | Electro-mechanical power steering | Electro-mechanical power steering |
| Turning circle diameter [wall to wall] (m) | 11.9   | 11.9                                     | 11.9                                | 11.9                                | 11.9                              | 11.9                              |
| BRAKING SYSTEM                             |  |  |                                     |                                     |                                   |                                   |
| Anti-lock Braking System (ABS)             | Dual hydraulic circuit (diagonal) wi             | th servo assistance                      |                                     |                                     |                                   |                                   |
| Type (front/rear)                          | Ventilated discs / discs                         | Ventilated discs / discs                 | Ventilated discs / discs            | Ventilated discs / discs            | Ventilated discs / discs          | Ventilated discs / discs          |
| Front (mm)                                 | 314 × 30   | 314 × 30                                 | 314 × 30                            | 314 × 30                            | 314 × 30                          | 314 × 30                          |
| Rear (mm)                                  | 282 × 12   | 282 × 12                                 | 282 × 12                            | 282 × 12                            | 282 × 12                          | 282 × 12                          |
| WHEELS Rims/ Tyre details                  | See standard equipment details                   | See standard equipment details           | See standard equipment details      | See standard equipment details      | See standard equipment details    | See standard equipment details    |
| DIMENSIONS                                 |  |  |                                     |                                     |                                   |                                   |
| Length / width / height (mm)               | 4854 / 1904 / 1720                               | 4854 / 1904 / 1720                       | 4854 / 1904 / 1720                  | 4854 / 1904 / 1720                  | 4854 / 1904 / 1720                | 4854 / 1904 / 1720                |
| Wheelbase (mm)                             | 2919   | 2919                                     | 2919                                | 2919                                | 2919                              | 2919                              |
| Track front / rear (mm)                    | 1557-1569   1605-1617                            | 1557-1569   1605-1617                    | 1557-1569   1605-1617               | 1557-1569   1605-1617               | 1557-1569   1605-1617             | 1557-1569   1605-1617             |
| Boot capacity (I)                          | 267 (7 seats); 658 (3 <sup>rd</sup> row folded - | up to roof line); 2.297 (2nd & 3rd row s | eats folded - up to roof line)      |                                     |                                   |                                   |
| Fuel tank capacity (I)                     | 70   | 70                                       | 70                                  | 70                                  | 70                                | 70                                |
|  |  |  |                                     |                                     |                                   |                                   |
| WEIGHTS                                    |  |  |                                     |                                     |                                   |                                   |
| Kerb weight [with driver] (kg)             | 1755   | 1768                                     | 1882                                | 1843                                | 1841                              | 1845                              |
| Permissible gross weight (kg)              | 2420   | 2430                                     | 2520                                | 2540                                | 2550                              | 2550                              |
| Max. towing weight without brake (kg)      | 750  | 750                                      | 750                                 | 750                                 | 750                               | 750                               |
| Max. towing weight with brake 8% (kg)      | 2000   | 2000                                     | 2400                                | 2400                                | 2400                              | 2400                              |
| Max. towing weight with brake 12% (kg)     | 1800   | 1800                                     | 2200                                | 2200                                | 2200                              | 2200                              |

#### **TECHNICAL DATA**

# Dimensions







# Engines Availability

#### PETROL

|                         | S | SE | CONNECT | SE Lux | FR Line |
|-------------------------|---|----|---------|--------|---------|
| 1.4 TSI 150PS           |   |    | -       | -      | -       |
| 1.4 TSI 150PS DSG-auto  | • | •  | -       | -      | -       |
| DIFCE                   |   |    |         |        |         |
| DIESEL                  |   |    |         |        |         |
| 2.0 TDI Ecomotive 150PS |   | •  |         | •      |         |
|                         |   |    | ÷       |        | :       |
| 2.0 TDI Ecomotive 150PS | • | •  |         | :      | •       |



# Safety



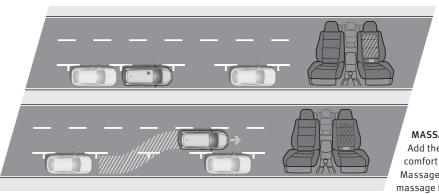
#### AIRBAGS.

Imagine: Seven snow-white airbags. But this is no fairy tale. The Alhambra's front, side, curtain, and driver's knee protection airbags make seven. Add passenger airbag deactivation and the option of rear side airbags too, and it's a dream come true.



#### MULTICOLLISION BRAKING SYSTEM.

With Multi-Collision Braking System your vehicle will automatically brake in the event of a collision, ensuring that the initial impact is reduced and subsequent collisions are prevented or minimised.



#### MASSAGE SEAT.

Add these luxurious Massage Seat for extra comfort and relaxation in your SEAT Alhambra. Every Massage Seat comes heated and electronic lumbar massage function.

#### TOP TETHER SEATBELTS.

Top-end safety features don't only belong up front.

Top Tether rear seatbelts protect passengers by
securing the upper body and reducing the forward
rotational motion associated with front impacts.

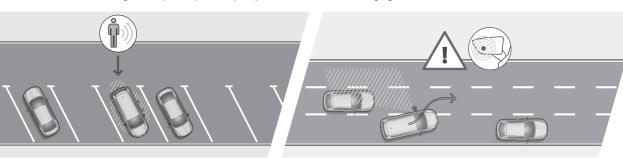
#### KESSY KEYLESS SYSTEM.

For ultimate convenience and maximum security, add a KESSY Keyless System to open and close the doors and boot of your Alhambra without even having to take your keys out of your pocket.

#### BLIND SPOT DETECTION.

Blind Spot Detection uses an LED warning light in your SEAT Alhambra's door mirror to alert the driver if any cars are approaching when changing lanes.





#### **SEAT SERVICE**

# Taking care of your SEAT.

#### WHETHER IT'S REGULAR MAINTENANCE OR REPAIR, WE'RE HERE TO HELP YOU.

With our specially-trained technicians, SEAT-approved parts and no-nonsense fixed prices – among a host of other added benefits – you can be confident your car gets the care it deserves.







# You love your SEAT. So do we.

Your SEAT is special to you, and deserves special treatment when it's time for a service or repair. So put it in the hands of people who know and care about your car as much as you do: your SEAT Dealer.

#### We offer competitive, transparent, fixed prices that are great value for money.

We promise that your service or repair will employ all of the following (and plenty more besides), to give your car the care it deserves.

**SEAT Technicians** with specialist training, using SEAT's latest diagnostic and repair technology.

**SEAT-approved parts** will be fitted, complete with two-year warranty.

A comprehensive check of SEAT's database for the latest vehicle safety, software and product enhancements.

Free wash and vacuum with every service.

Your approval prior to any additional work we believe needs to be carried out.

**Easy drop-off and collection**, including loan cars, collection and delivery from your home address, or a courtesy lift.

Online booking. Choose a time and place to suit you.

**A SEAT stamp in your service book**. The reassurance that only comes with the real thing.

# Fixed-price servicing and maintenance for SEAT cars 1-15 years.

At SEAT we want to make it easy for you to know what your servicing costs will be up front so that you can keep a tight rein on your budget. That's why we have transparent fixed prices on a whole range of services and maintenance jobs for SEAT cars. Book a fixed-price service or maintenance job online by following six simple steps. Visit seat.co.uk/service to book and for further information.



Book your service online and get

1st year: free 1 litre Castrol Edge professional oil top-up kit worth £18.50  $\,$ 

2-15 years: free SEAT European roadside assistance worth £245



We are so confident about our prices that if you have any 'It's Fixed' job done with us and then find within seven days and five miles that you could have had it done cheaper, we will refund the difference.



#### SERVICE PLANS

Knowing you've got your ongoing servicing costs taken care of is a major bonus in car ownership, and that's where SEAT's fixed-price service plan comes in. Covering all of your scheduled servicing for either two, or three years and the ability to spread the cost with affordable monthly payments of £19.99. Visit seat.co.uk/serviceplans for more information.

#### **SEAT SERVICE**

# More peace of mind from SEAT.

#### TAKE COMFORT FROM OUR EXTENDED WARRANTY AND FREE ACCIDENT

**MANAGEMENT.** Longer-term ownership of your SEAT is even more appealing with our extended warranty periods, and if you're unfortunate enough to have an accident in your car, we're here to help take the strain with our free accident management Ensurance cover.







# Extended Warranty. Extend your peace of mind.

It's reassuring to know you're covered for the cost of unexpected car repairs.

And you can enjoy this feeling for up to two years longer with a SEAT Extended Warranty.

When you buy a new SEAT from a SEAT dealer, your new car is covered by a three-year/60,000 miles manufacturer warranty. And if you take out a SEAT Extended Warranty before your new car is registered, you'll get exactly the same level of cover for up to five years, at extremely competitive prices.

You can choose a SEAT Extended Warranty to last until the end of the 4th year/up to 75,000 miles or until the end of the 5th year/up to 90,000 miles, whichever is soonest. Plus **it's fully transferable to the new owner** (and subsequent owners) should you sell your car — enhancing the resale value of the car.

For further information and full terms and conditions, go to **seat.co.uk/ extendedwarrantyterms** 

# Ensurance. Three years free cover for new and used SEATs.

- / One-stop SEAT accident management
- / Dedicated Incident Manager
- / Guarantee that repairs are undertaken by participating SEAT-approved repairers
- / Online claim notification and repair tracking
- / Guarantee that only genuine SEAT parts and paints are used
- / Legal expenses cover
- / Courtesy car where applicable

Ensurance works alongside your main motor insurance policy no matter who it's from, **giving you and your car additional protection**.

For further information and to activate SEAT Ensurance, go to **seat-ensurance.co.uk**. After activation, you'll receive a confirmation email and Cover Booklet PDF with full terms and conditions.



# **SOLUTIONS PERSONAL CONTRACT PLAN (PCP)**

Making your budget go the extra mile

Solutions (PCP) is a flexible finance package that really puts you in the driving seat. Solutions offers flexibility – from your deposit and monthly repayments to what you do with your SEAT at the end of the agreement.

By paying a small deposit (as little as a single month's repayment) over a period from 18 months up to four years, you can enjoy a plan individually suited to your needs and monthly budget.

Solutions takes away the worry of depreciation because a proportion of the value is left until the end of the agreement (the optional final payment), which acts as a guaranteed minimum future value. By doing this, you can lower your monthly repayments or make your budget stretch even further with a higher spec.

The options are wide open with Solutions.

#### **DECISION TIME**

- 1. Choose a repayment period and annual mileage.
- 2. Pay your deposit which can be made up of cash or a part exchange.
- 3. Agree the number of repayments.

Setting the deposit and repayment term helps create the right combination for a monthly payment budget.

#### AT THE END OF YOUR AGREEMENT YOU HAVE 3 OPTIONS

- 1. Part exchange your existing car for a new SEAT.
- 2. Pay the optional final repayment and keep your SEAT.
- 3. Hand the car back (subject to terms and conditions).

#### IMPORTANT INFORMATION TO CONSIDER

- / You may end your agreement earlier than the full term. However, depending how far you are in to your agreement will affect the final amount left to pay.
- / If you exceed the anticipated mileage agreed at the start of your agreement and intend to return the vehicle then excess mileage charges will apply.
- / It is important to keep the vehicle in good condition as this will affect the value of the vehicle. If returned you may be charged for any damage that goes beyond fair wear and tear, if you choose to return your vehicle.

#### COST OF YOUR CAR

# DEPOSIT As little as one repayment As little as one repayment Divided into any choice of 18 to 48 fixed repayments Tyou have three choices at the end of your agreement

An offer of finance depends on certain conditions. Finance subject to status. Available to 18s and over. Terms and conditions apply. SEAT Finance.

# STAY CONNECTED WITH SEAT

# Stay tuned.

#### KEEP UP WITH THE LATEST SEAT UPDATES

through our Social Media channels and apps. Configure your SEAT Alhambra or even book your test drive online!

#### WEB AND SOCIAL MEDIA

Find all the information you need on our website and discover the latest brand updates on our Social Media channels.

www.seat.co.uk












## **BUILD AND PRICE**

Why settle for imagining your SEAT when you can have it in front of your very eyes? Choose from all the options available and create your SEAT online through the Car Configurator.





**SEAT** is committed to a policy of continuous product development and reserves the right to make changes to specifications, colours and prices without notice. The information in this brochure can therefore be given as guidance only. While SEAT makes every effort to ensure that specifications are accurate at the time of publication, you should always check with your authorised SEAT Partner for the latest information. Due to limitations of the printing process the colours reproduced in this brochure may vary slightly from the actual paint colour and material. This vehicle and all its parts, as well as the original spares, were designed according to the Legal Regulations governing the prevention and minimisation of Environmental Impact, through the use of recycled/recyclable materials, with measures taken to achieve suitable recycling for the conservation and improvement of environmental quality.

11/2015. Printed in the UK.